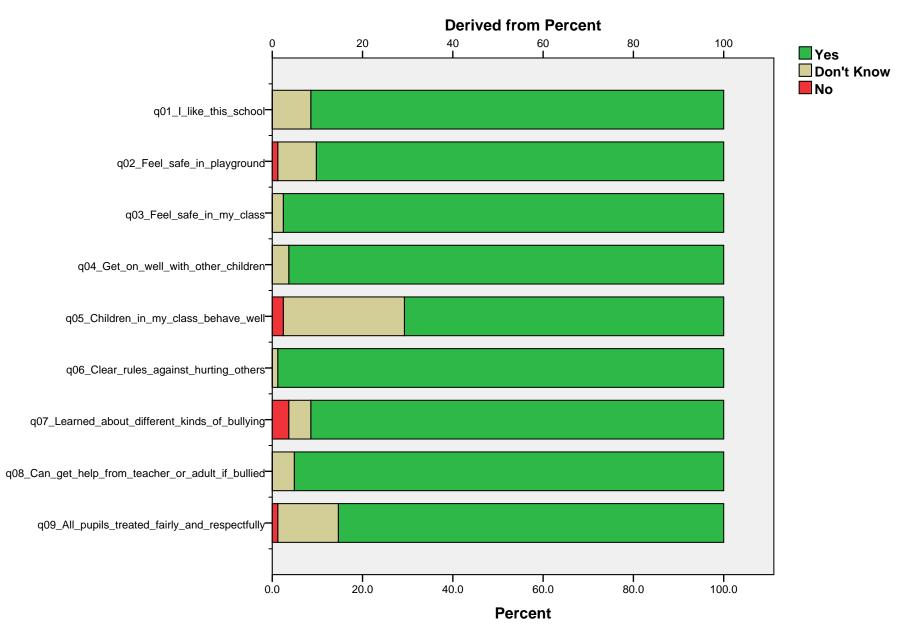
	Yes		Don't Know		No	
11/19/2014	Count	Row N %	Count	Row N %	Count	Row N %
Q1 I Like this school	75	91.5%	7	8.5%	0	0.0%
Q2 I feel safe in the playground	74	90.2%	7	8.5%	1	1.2%
Q3 I feel safe in my class	80	97.6%	2	2.4%	0	0.0%
Q4 I get on well with other children in my school	<i>79</i>	96.3%	3	3.7%	0	0.0%
Q5 The children in my class behave well	58	70.7%	22	26.8%	2	2.4%
Q6 In this school there are clear rules against hurting each other by what we say or do	81	98.8%	1	1.2%	0	0.0%
Q7 In school I have learned about different kinds of bullying	75	91.5%	4	4.9%	3	3.7%
Q8 If someone is bullying me I can get help from a teacher or other adult in the school	78	95.1%	4	4.9%	0	0.0%
Q9 All the pupils in my class are treated fairly and respectfully	70	85.4%	11	13.4%	1	1.2%
Q10 I enjoy my lessons and learning	74	90.2%	8	9.8%	0	0.0%
Q11 I am doing well at reading	72	87.8%	9	11.0%	1	1.2%
Q12 I am doing well at Maths	62	75.6%	19	23.2%	1	1.2%
Q13 My teacher explains things clearly	<i>79</i>	96.3%	3	3.7%	0	0.0%
Q14 My teacher talks to me about how to improve my work	68	82.9%	11	13.4%	3	3.7%
Q15 My teacher listens to me and pays attention to what I say	74	91.4%	5	6.2%	2	2.5%
Q16 We work in groups most days	34	41.5%	18	22.0%	30	36.6%
Q17 I use computers during some lessons	56	68.3%	7	8.5%	19	23.2%
Q18 My homework is usually checked by my teacher	75	91.5%	6	7.3%	1	1.2%
Q19 I am doing well with my homework	69	84.1%	12	14.6%	1	1.2%
Q20 I have a say in how things are done in the school	36	43.9%	37	45.1%	9	11.0%
Q21 This is a good school	75	91.5%	7	8.5%	0	0.0%

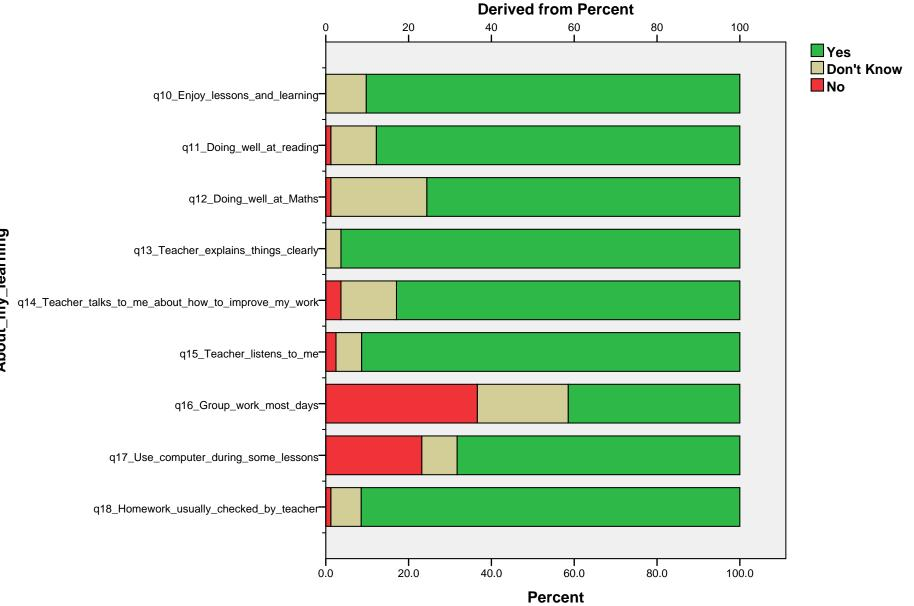
Pupil Questionnaire Summary Data^a

a. Roll = 18979F



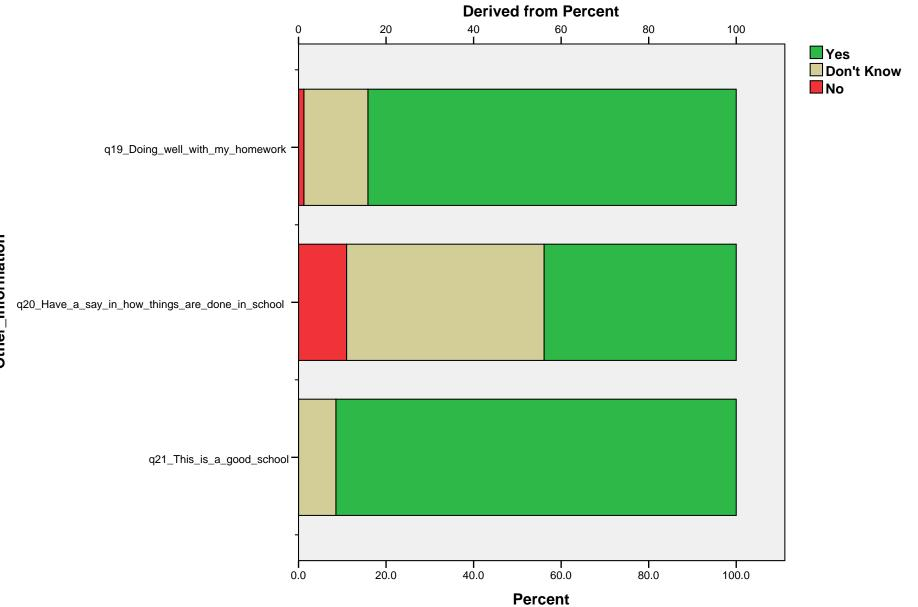
About_my_school

Page 2



About_my_learning

Page 3



Other_information